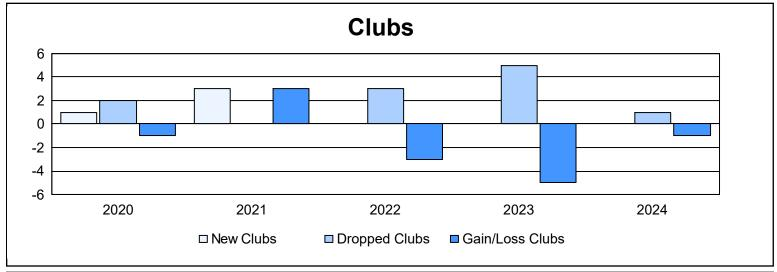
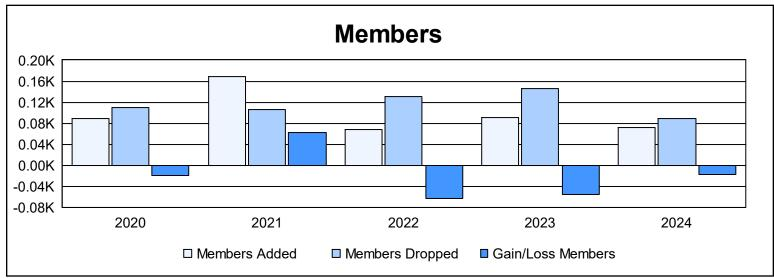
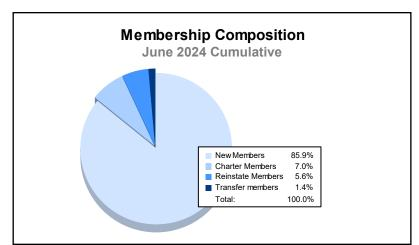
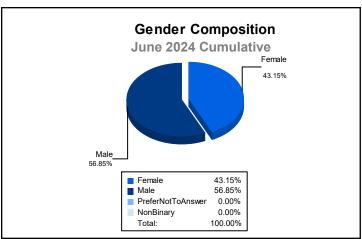
District 119 As of June 2024 Cumulative

Year	New Clubs	Dropped Clubs	Gain/ Loss Clubs	New Members	Charter Members	Reinstate Members	Transfer Members	Total Member Added	Total Members Dropped	Gain/ Loss Members
2019-2020	1	2	-1	61	21	3	4	89	109	-20
2020-2021	3	0	3	88	63	0	17	168	106	62
2021-2022	0	3	-3	62	0	2	3	67	130	-63
2022-2023	0	5	-5	57	8	24	2	91	146	-55
2023-2024	0	1	-1	61	5	4	1	71	89	-18
Average	1	2	-1	66	19	7	5	97	116	-19









MBR0065 Page 2 of 2 8/14/2024 5:24:52PM